



#### LINERIO Slat Panels


#### INTRODUCTION

WALLS WITH DEPTH 07 ENDLESS POSSIBILITIES 08

#### LINERIO

**S-LINE** 10 **M-LINE** 24 **L-LINE** 38

LINERIO. WALL THAT MATTERS 53 PANELS FEATURE 54 INSTALLATION 56 PANELS DIMENSION 58 LIST OF PANELS 60 VOXBOX 62





# FREEDOM BEGINS **at home**

At VOX we believe that a real freedom begins at home, and the interior is more about your individual needs and lifestyle rather than a specific style. That is why we inspire, advise and provide comprehensive interior design solutions - matched collections of furniture, doors, floors and decorative walls.





## LINERIO PANELS. WALLS WITH DEPTH

Each element of the interior matters. They all affect its atmosphere and the way we feel about it. That is why, when we finish walls, we need to decide what role they will play – the quiet hero in the background or the crowning glory of the interior. Irrespective of your choice, the Linerio panels will help you to achieve your goal. They will give the interior a unique character and help to designate different zones. The final effect depends on which of the three available lines you choose – S, M, or L, each with different width and depth of the slats and in different colours. Pick the shade from Natural, Mocca, Chocolate, White, Grey or Anthracite - they will all fit perfectly both in a private home and in a hotel or restaurant.



# ENDLESS Possibilities

Linerio panels offer real creative freedom. You can put them on the wall in the living room or use them to decorate the bedroom ceiling. However, they'll work equally well in more demanding spaces, such as the hallway or bathroom. Choose your favourite colour and thickness, then mount them as you wish: vertically, horizontally or diagonally. They will catch the eye in any configuration.









#### LINERIO S-LINE

The narrow slats will provide a subtle accent in the interior. They are ideal for smaller rooms, as they make the ceiling look higher while highlighting the selected area. The shades range from refined white to chocolate brown. Choose the one you like the best and use it as the theme according to which you will select the furniture and accessories.






Dimensions I Area 1 2650x122x12 mm 0,323 m<sup>2</sup>

GREY

### **S-LINE**



ANTHRACITE

**S-LINE** 



MOCCA

 Dimensions
 I
 2650x122x12 mm

 Area
 I
 0,323 m²




SRODA 1500 cra i contra UP2 un erefor muy total PTATES Sei yes presentin remain War call p manpoonich dut. how -> Far Bare + Sources GANTA PECC NATINO! tujui o Duyn + 6. An angest of a Person of Theirs 15

Design a three-dimensional feature to your liking. You can create an elegant dado in the hallway that will catch your guests' eye right at the entrance. All you need to do is cut the panels to the preferred length and finish them with a dedicated rail.

LINERIO S-LINE MOCCA



A wall with a natural pattern will help build a relaxing atmosphere in the bedroom. If you like, add a texture of choice – such a backdrop will bring out both smooth metal and soft upholstery.





#### BETTER ACOUSTICS

With Linerio panels, you can make an effective barrier between your private space and the noise from outside. The high-quality material will eliminate reverberation and echo in the room thanks to its spatial structure. It will help soundproof your bedroom or home office. A slat wall will also make a perfect addition to an entertainment corner.





#### PRACTICALLY FUNCTIONAL

Linerio panels not only look beautiful, but also are durable and resistant to damage. You can mount them around a door frame to create a cohesive interior design in a contemporary style. The lightweight slats are easy to install and keep clean afterwards.





#### LINERIO M-LINE

The medium-width slats will fit in any interior if you match their shade to the rest of the furnishing. Wooden-like slats will go well with soft colours inspired by nature. On the other hand, the monochrome Linerio slats look spectacular with intense colours.





Dimensions Area

1

l 2650x122x12 mm 0,323 m² MOCCA


### M-LINE





CHOCOLATE


M-LINE











Cover the entire wall or maybe just a section? Linerio will make it easy for you to creatively design your home space.





The slats will create a cosy backdrop for daily rituals. Their geometric form will enrich the design of the dining room, which, after all, is supposed to make the members of the household and their loved ones comfortable.





Linerio will bring out the beauty and character of your furniture. To achieve a harmonious effect, choose a shade of the panels to go with the palette that you already have in your interior.



#### RESISTANT WALL

The slats make great dirt-resistant walls – greasy cosmetics, wet pet hair or dirty hands of a toddler on them are definitely not something to worry about. They will last years with no special care. Wiping them with a moist cloth is all they need.







#### LINERIO L-LINE

The deep slats are the statement decoration. They provide a distinctive focal point that works best on large walls in spacious interiors. The light version will help you lighten up and harmonise your interior, while the dark slats will bring an intimate, more relaxing atmosphere.





WHITE

Dimensions Area

1 1

2650x122x21 mm 0,323 m<sup>2</sup>

### L-LINE



ANTHRACITE

L-LINE





MOCCA

2650x122x21 mm 0,323 m<sup>2</sup> Dimensions Area 





Linerio is an excellent choice for an office or study. The rhythmic wall decor will stimulate your creativity and help you organise your thoughts.



The durable slats are the one decoration piece you need to make your space stand out. Use them in the hallway to create a spectacular-looking entrance.

CHE.

F



#### WATER RESISTANCE

Linerio panels make an interesting decoration for the bathroom. If you want a small space to appear bigger, choose slats that reach all the way to the ceiling. Narrower slats will make a striking accent in a small bathroom, while wider ones will balance out the design of an elegant home spa. The waterproof material can be in constant contact with moisture.







#### PANELS MIXING

Looking for an original interior decoration? You've come to the right place! Linerio panels in white, grey and anthracite offer endless possibilities of creating unique rhythmic designs. By combining slats of different widths and depths, you can achieve an interesting textured effect on the wall or ceiling.





#### LINERIO. WALL THAT MATTERS

#### MATERIAL

Linerio owes its unique properties to the material from which it is made. For the production of panels, we use polystyrene, which is covered with a print made by hot-stamping. Polystyrene is a modern material that is 100% recyclable. It is light, durable and easy to clean. Thanks to this, Linerio can also be installed in more demanding places, such as a hall, a work corner or a kitchen.

#### AESTHETICS

Linerio panels make the interior more welcoming and cosy. They make it possible to visually separate and highlight a zone within your space. Properly installed, they improve the proportions of a room, making the ceiling look higher or the room less spacious. With the help of Linerio, you can make your favourite furniture and objects stand out by providing a harmonious or contrasting backdrop. The panels come in timeless decors and a variety of sizes, so that you can match them to any interior design.

#### INSTALLATION

The installation of Linerio panels is quick and easy. They are mounted with glue and can be easily cut to the desired size with a saw or jigsaw.



#### PANEL FEATURES



Low weight

Water resistance

Improve soundproofing



Quick installation



Easy to keep clean



Recyclable




2-year guarantee on the product



### EASY INSTALLATION

Remarkable effect with little effort? With Linerio panels, it is possible. Installation is easy and intuitive, just follow a few simple steps to enjoy a beautiful wall.

#### STEP 1




Panels can be mounted vertically, horizontally and diagonally. If you want to trim nem, use a handsaw, jigsaw, or table saw.






STEP 3



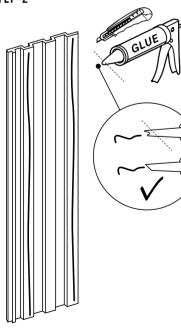
Always lay the panels starting from the left and then moving right and starting from the bottom, moving up.

#### FINISHING TRIMS



To finish the wall, you can use dedicated trims, which, like the panels, are mounted with adhesive. For each of the panel types, you can choose the right and left trims, while the universal trim will allow you to finish the top and bottom of the wall.

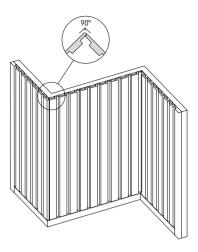
STEP 2



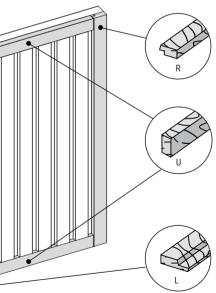
Apply VOX adhesive on the back of the panel in the shape of two vertical stripes, then attach the panel to the wall.

STEP 4






Remember to connect the panels carefully in the outer corner. All you have to do is slot them in one another at 90 degrees.





Watch video



PANELS DIMENSION



S-LINE LEFT TRIM 2650x28x12

M-LINE Left trim 2650x42x12

L-LINE LEFT TRIM 2650x61x21

UNIVERSAL TRIM U S/M-Line 2650x25x12 L-Line 2650x30x21

58

## FINISHING TRIMS


**S-LINE** RIGHT TRIM 2650x35x12
















### LIST OF PANELS







LINERIO S-LINE

2650x122x12 mm







UNIVERSAL TRIM U

S/M-Line 2650x25x12 mm

FRIM 2650x32x21 mm

LINERIO M-LINE 2650x122x12 mm



LINERIO L-LINE 2650x122x21 mm 9



2650x122x12 mm R-TRIM 2650x35x12 mm L-TRIM 2650x28x12 mm WHITE

LINERIO S-LINE

LINERIO S-LINE

2650x122x12 mm

6

GREY

ANTHRACITE


LINERIO S-LINE

LINERIO M-LINE 2650x122x12 mm

-TRIM 2650x42x12

2650x122x12 mm x35x12 mm 2650x28x12 mm -TRIM 2650x RIN

LINERIO M-LINE 2650x122x12 mm



L-TRIM 2650x42x12 mm

LINERIO M-LINE


2650x122x12 mm

:42×12 r

60

#### LINERIO L-LINE


2650x122x21 mm



LINERIO L-LINE

2650x122x21 mm





LINERIO L-LINE 2650x122x21 mm



Ś

R-TRIM 2650x26x12 mm

R-TRIM 2650x26x12 mm

#### **DESIGN YOUR INTERIOR** IN VOXBOX

Go to vox.pl and try out the VOXBOX application. Our intuitive interior design program is available online and requires no additional software installation. In a few moments you will create realistic visualisations of your rooms and test various solutions that will allow you to design your dream space. You can prepare the project yourself at home or use the help of an advisor in our showroom.



YOU CAN SEE YOUR DESIGN IN VR TECHNOLOGY IN OUR SHOWROOM STORES.



In 2020, VOXBOX won the ,Dobry Wzór' award. The jury pointed out the practicality and usefulness of the app that helps design dream interiors directly in an Internet browser. Also, its interface, friendly even to an unexperienced user, has been appreciated by the jury.

#### LOOKING FOR **INSPIRATION?**

Use our range of ready-made designs. All you have to do is alter the dimensions of the default designs to match your interior.

voxbox.pl/en









The manufacturer reserves the right to make changes to the colours, dimensions, purposes only. The catalogue presents sample designs from the product range. Some of the items presented in the layout photos are only used as decoration and are not for sale. Copying and distribution of any materials contained in the catalogue without the written consent of the publisher is prohibited. The colours in the catalogue may differ from reality. All data contained in the catalogue are valid in the month of printing - September 2022.





